

# FNS-WHT-40801+FNS-WHT+40301

### SPECIFICATION DATA SHEET

## PRODUCT DETAILS

FRODUCT DETAILS							
Manufacturer :	Jaquar	Туре:	Wall Hung Basin with Full Pedestal				
Range	Fonte	Colour:	White				
Outlet	Horizontal	Material:	Ceramic - Vitreous China				
	Diameter of the tap hole 35 Ø +2 -1 mm,	BOM doc.NO.	JSW/01/2018/0083	JSW/01/2018/0084			

Technical Details: ID of waste outlet hole 45 Ø+2 -1 mm

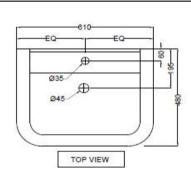
Horizontal distance between the center line of the tap hole and the center line of the waste outlet hole ≤ 135 mm

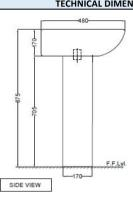
#### ARTICLE NAME: COUNTER TOP BASIN

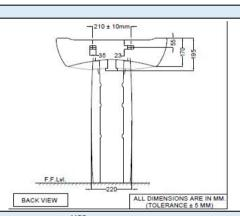




# TECHNICAL DIMENSIONS







PRODUCT DIMENSIONS				USP				
	Length (mm)	Width (mm)	Height (mm)	Net weight (kg)	With tap hole and over flow Hole Cap, Anti Germ Glaze			
	610	480	875	29.5	with tap hole and over how hole Cap, Anti Gerni Giaze			
	ACCESSORIES PROVIDED							
	Overflow hole Cap				ZPS-WHT-9012			
	Rag bolt				ZPS-MST-RB03			

### CARE AND CLEANING GUIDELINES

- \* Vitreous china sanitary ware products are fragile in nature and need to be handled with care (to avoid personal injury) at all times during its storage, handling, installation and use thereafter.
- ★ The product is heavy and it is recommended that two persons hold it while it is being fixed.
- ★ Carefully inspect the new product for damage before installation.
- $\bigstar$  Risk of product damage. Over tightening may cause breakage or chipping of vitreous china.
- $\bigstar$  Risk of external leakage. Do not lift or rock the bowl after placement.
- ★ Always test your cleaning solution on an inconspicuous area on the product before applying it to the entire surface.
- $\bigstar$  Do not allow cleaners to sit or soak on the product.
- ★ Use a soft, dampened sponge or cloth to clean. Never use abrasive material like a bristle brush or scouring pad.
- ★ Wipe surfaces clean and rinse completely with water immediately after applying cleaners.
- ★ Clean Chrome, stainless steel surfaces once a week. Do not use cleaners containing chloride on chrome, stainless steel. If used, rinse the surface immediately to prevent corrosion.
- ★ Wherever chrome plating is used on the products, use only warm water to clean and then dry with a soft cloth.

#### CERTIFICATION

### Compliance: IS 2556.4:2004, IS 2556.1:1994, BS EN 14688 :2015

All technical dimensions are in accordance to British standards, Bureau of Indian Standards

PACKAGING DETAIL				LOADING PALLET DETAIL				
Length (mm) Width (mm)		Height (mm)	Gross Weight(kg)	Length (mm)	Width (mm)	Height (mm)	no of pieces on pallet	
620	195	480	17.40	1140	1140	2285	16	
720	210 280		12.40	1140	1140	2285	60	





	Prepared By		Controlled By	Verified By	Approved By		
	Designer		Quality control	Product Manager	Sanitaryware Head		
	Date						
	Revision/Version	1	_	Plotter Updated or Month	09-Jul	Year	2018